### Insulation



A4/8 PS055XV AW2298A Issue 6 Mar 2018

# **AIR-CELL** Permicav XV<sup>™</sup>

NEXT GENERATION OF VAPOUR-PERMEABLE INSULATION FOR WALLS WITH CAVITIES



- 5x higher vapour transmission than previous generation
- Reduces the risk of condensation
- Helps achieve a 6-star house energy rating
- 3-in-1 insulation, vapour-permeable membrane and radiant barrier
- Wall cavities remain unfilled and accessible for services
- Fibre-free, non-allergenic, non-irritant
- Quick and easy to install
- Water-resistant and unaffected by moisture
- Strong, tough, durable
- Rodent and insect resistant
- Flammability Index ≤ 5
- BCA and AS/NZS 4859.1 compliant
- Made in Australia









## **Double Brick Cavity Walls**

### Typical Design Detail

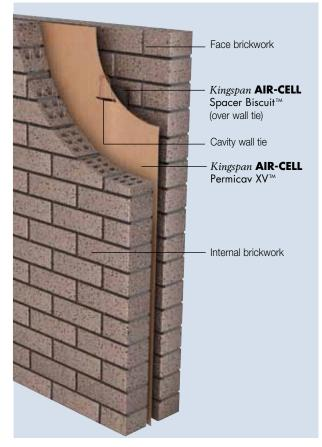


Figure 1 Double brick cavity wall installation

### Thermal Performance

Application	Heat flow in	Heat flow out
Double brick cavity wall	R <sub>⊤</sub> 1.8	R <sub>T</sub> 2.0
The R-values shown are Total R-values for the building element as required by the Energy Provisions of the Building Code of Australia. Kingspan AIR-CELL® products are manufactured. tested and packaged in conformance with AS/NZS 4859.1. The contribution of		

the product Total R-values depends on installation and environmental conditions.

### Specification Guide

The wall insulation fixed to the brickwork over the wall ties shall be *Kingspan* **AIR-CELL** Permicav XV<sup>™</sup> fibre-free, thermo reflective insulation, comprising a cross-linked, closed-cell foam core sandwiched with an anti-glare foil facing on one side and a plain foil facing on the other side manufactured by Kingspan Insulation Pty Ltd, and shall be installed in accordance with the instructions issued by them.

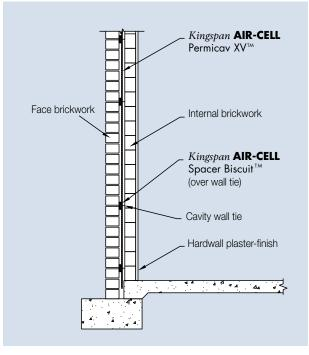


Figure 2 Side elevation of *Kingspan* **AIR-CELL** Permicav XV<sup>™</sup> in double brick cavity wall

#### Installation Instructions

- 1. Lay outer leaf or brickwork with wall ties in place.
- Clip Kingspan AIR-CELL Spacer Biscuits<sup>™</sup> onto every second wall tie, or as required to maintain a nominal 20 mm air space between the brick face and Kingspan AIR-CELL Permicav XV<sup>™</sup> and push against the brickwork.
- 3. Roll out *Kingspan* **AIR-CELL** Permicov XV<sup>™</sup> horizontally (antiglare facing installer) and offer up to the wall.
- Cut a slit for each wall tie to penetrate the *Kingspan* AIR-CELL Permicav XV<sup>™</sup>.
- 5. Push *Kingspan* **AIR-CELL** Permicav XV<sup>™</sup> over the wall ties until it is against the *Kingspan* **AIR-CELL** Spacer Biscuits<sup>™</sup>.
- Allow a 50 mm overlap at joins with the upper layer overlapping on the outside of the lower, and tape with a 48 mm wide reinforced foil tape (please refer to brochure "Kingspan Insulation Tape" for further information).



Scan to see the installation video

### Brick Veneer Walls

### Typical Design Detail

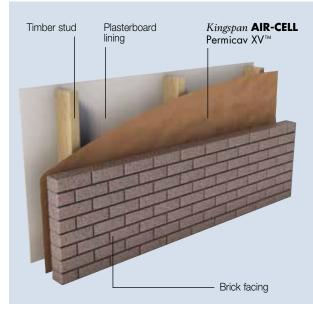


Figure 3 Brick veneer wall installation

### Thermal Performance

Application	Heat flow in	Heat flow out
Brick veneer wall	R <sub>⊤</sub> 1.7	R <sub>⊤</sub> 1.9
The R-values shown are Total R-values for the building element as required by the Energy Provisions of the Building Code of Australia. Kingspan <b>AIR-CELL®</b> products are manufactured, tested and packaged in conformance with AS/NZS 4859.1. The contribution of the product Total R-values depends on installation and environmental conditions.		

### Specification Guide

The wall insulation fixed to the outside of the stud frame shall be *Kingspan* **AIR-CELL** Permicav  $XV^{TM}$  fibre-free, thermo reflective insulation, comprising a cross-linked, closed-cell foam core sandwiched with an anti-glare foil facing on one side and a plain foil facing on the other side manufactured by Kingspan Insulation Pty Ltd, and shall be installed in accordance with the instructions issued by them.

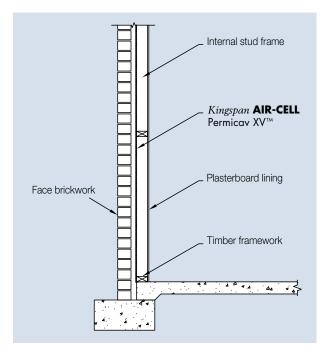


Figure 4 Side elevation of Kingspan **AIR-CELL** Permicav XV<sup>TM</sup> in brick veneer wall

#### Installation Instructions

- 1. Roll out *Kingspan* **AIR-CELL** Permicav XV<sup>™</sup> horizontally and fix to outside of internal wall frame, working from the bottom up.
- Allow 50 mm overlap between top and bottom layers and tape with 48 mm reinforced foil tape (please refer to brochure "Kingspan Insulation Tape" for further information).
- Cut Kingspan AIR-CELL Permicov XV<sup>™</sup> carefully around doors, windows and other openings, so that it neatly abuts to frames.
- 4. Penetrations for wall ties or services should be neatly cut to minimize gaps.



Scan to see the installation video

### 3

### **Product Details**

### **Product Description**

Australian-made *Kingspan* **AIR-CELL** Permicov XV<sup>™</sup> (Patent Pending 2014901279) is the next generation of vapour-permeable insulation. This evolution, specifically designed to reduce the risk of condensation in walls with cavities, has improved vapour transmission by five times compared to old technology. The micro perforations allow water vapour to permeate through while keeping moisture out and maintaining thermal resistance.

*Kingspan* **AIR-CELL** Permicav XV<sup>TM</sup> is manufactured with a patented perforated closed-cell core sandwiched by highly reflective foil facings.

Product Data	
Product Code	PS055XV
Product Thickness	5.5 mm
Product R-Value	R0.15
Roll Diameter	420 mm
Roll Weight	7.7 kg
Roll Size	1350 mm x 22.25 m (30 m <sup>2</sup> )
Reflectance	Reflective Face 97% Anti-Glare Face 88%
Emittance	Reflective Face E0.03 Anti-Glare Face E0.12
Max. Span	2.4 m



Figure 5 Vapour-permeable perforations in *Kingspan* **AIR-CELL** Permicav XV<sup>™</sup>- 5x more efficient than its predecessor

### Management Standards

Standard	Management System
BS / I.S. EN ISO 9001:2008	Quality Management
AS/NZS ISO 14001:2004	Evironmental Management

#### **Product Specifications**

Characteristic	Test Method / Standard	Specification
Flammability Index	AS 1530.2	≤5
Material Thermal Resistance	ASTM C518	0.15 m²·K/W
Emittance	ASTM E408	Reflective Face: E0.03 Anti-Glare Face: E0.12
Duty Rating (Burst Force)	AS 3706.4	1.0 kN - equivalent to Extra Heavy Duty
Vapour Barrier	ASTM E96	Low Resistance
Shrinkage	AS/NZS 4201.3	< 0.5%
Dry Delamination	AS/NZS 4201.1	Pass
Wet Delamination	AS/NZS 4201.2	Pass
Water Barrier	AS/NZS 4201.4	High Resistance
Water Absorbency	AS/NZS 4201.6	High
Corrosion Resistance	AS/NZS 4859.1 Appendix I	Pass

### Environmental Data

Aspect	Characteristic
Recyclability	Waste not recyclable
	Roll width to suit most applications to minimise on site waste
Re-usability	Re-usable if removed with care (long term of service expected)
Water Use	No water used in Kingspan Insulation's manufacturing process
Ozone Depleting Substances	None present in the finished product or in Kingspan Insulation's manufacturing process
Packaging	Contains approx 10% recycled product Packaging 100% recyclable
Embodied Energy	43 MJ/m <sup>2</sup> approximately

### Condensation

As thermal performance requirements for the building fabric continue to rise, condensation is becoming an increasingly important design consideration for healthy buildings. Ineffective management of moisture and vapours can potentially lead to indoor health issues and structural defects which require expensive remedial works.

New improved *Kingspan* **AIR-CELL** Permicav XV<sup>™</sup> reduces the risk of interstitial condensation by allowing vapour to permeate through tiny perforations even better.

Figure 6 illustrates the high vapour permeability of *Kingspan* **AIR-CELL** Permicav XV<sup>™</sup> compared to its predecessor and other common building materials.



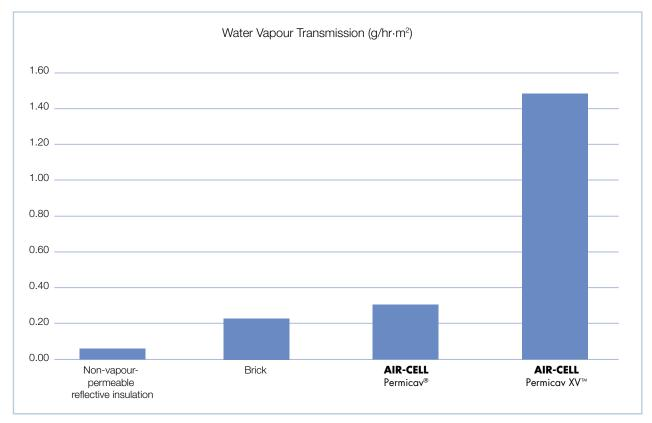


Figure 6 Water vapour transmission comparison.

Our Technical Services team can also offer customised condensation risk advice for your projects, so you always get the right advice for the right application.

N.B. Appropriate products should always be used for the appropriate climates, constructions and conditions. Depending on some variables, a vapour barrier may be preferable. Please contact us or consult your architect for more detailed advice.

### **General Requirements**

- 1. Fit *Kingspan* **AIR-CELL**<sup>®</sup> neatly around doors, windows, and any penetrations, and tape if necessary to prevent air leakage.
- When taping a plastic squeegee or blade must be used to apply appropriate pressure to the tape. Surfaces must be dry and free from dust, oil or grease prior to taping (please refer to brochure 'Kingspan Insulation Tape' for further information).
- 3. Leave minimum 50 mm clearance around heat producing flues or light fittings (refer to light fitting manufacturer).

The instructions in this document are guidelines only and should be interpreted with consideration for the specific building design. The installation of *Kingspan* **AIR-CELL**<sup>®</sup> should be in conformance with the applicable clauses from AS 3999 and AS/NZS 4200.2 unless otherwise specified.

*Kingspan* **AIR-CELL**<sup>®</sup> can be damaged by intense heat above 105° C and contact with sparks and flame from blow torches, welders, cutting tools, etc. must be avoided.

The installer must make due provision for safety when installing *Kingspan* **AIR-CELL**<sup>®</sup> in any application.

#### Safety Information

- Non-hazardous/non-toxic.
- No personal protective equipment required.
- UV protective sunglasses and screen should be used when installing in direct sunlight.
- Ensure at least 50 mm clearance from hot flues and light fittings (check for safe distance with lighting supplier).
- Foil facings are conductive to electricity avoid contact with un-insulated electrical cables and fittings.

#### Handling and Storage

*Kingspan* **AIR-CELL**<sup>®</sup> insulation products must be transported and stored in its protective packaging and kept clean and dry. Standing rolls on end reduces risk of damage should moisture be present in the packaging. Surfaces must be kept free of contaminants such as dust and grease, and must not be stored with foil surfaces in contact with alkaline materials i.e. wet cement, lime, etc.







### **Contact Details**

### **General Enquiries**

Tel: 1300 247 235 Email: info@kingspaninsulation.com.au

Kingspan Insulation Pty. Ltd. reserves the right to amend product specifications without prior notice. The information, technical details and fixing instructions etc. included in this literature are given in good faith and apply to uses described. Recommendations for use should be verified as to the suitability and compliance with actual requirements, specifications and any applicable laws and regulations. For other applications or conditions of use, Kingspan Insulation offers a Technical Advisory Service the advice of which should be sought for uses of Kingspan Insulation products that are not specifically described herein. Please check that your copy of the literature is current by contacting us or visiting www.kingspaninsulation.com.au



#### www.kingspaninsulation.com.au

® Kingspan, Kooltherm, Air-Cell, the zo Device and the Lion Device are Registered Trademarks of the Kingspan Group plc in Australia and other countries. All rights reserved.
© Kingspan Insulation Pty Ltd